



Product: RST 4-RKT 4-602 ☑

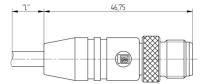
Sensor/Actuator Double-Ended Cordset: Male straight A-coded yellow 4-pin M12 Standard connector to female straight A-coded yellow 4-pin M12 Standard connector, 230 V AC/DC, 4 A; PUR yellow cable, 4-wires, 0.824 mm²

Product Description

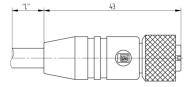
Sensor/Actuator Double-Ended Cordset: Male straight A-coded yellow 4-pin M12 Standard connector to female straight A-coded yellow 4-pin M12 Standard connector, 230 V AC/DC, 4 A; PUR yellow cable, 4-wires, 0.824 mm²

Technical Drawing

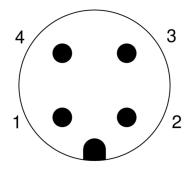




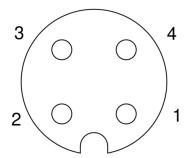




Male



Female




Technical Specifications

Face View Side 1



Face View Side 2



Product Description

Product Family:	Sensor / Actuator Connectors
Brand:	Lumberg Automation
Connector Type:	Cordset, double ended
Shielding:	Unshielded
Rated Voltage:	250 V
Rated Voltage (UL):	250 V AC
Rated Impulse Voltage:	2.5 kV
Operating Voltage:	230 V AC/DC
Rated Current*:	4 A
Rated Current (UL)*:	4 A

Technical Data Side 1

Product Sub Family:	M12 Standard	
Type of Contact / Gender:	Male	
Connector Design:	Straight	
Attachment Type:	Coupling Screw	
Number of Pins:	4	
Coding:	A	
Contact Resistance:	≤ 10 mOhm	
Insulation Resistance:	> 10^9 Ohm	
Mating Cycles:	≤ 100	
Ambient Temperature (Operation)*: -40 °C - +90 °C		
Protection Degree / IP Rating**:	IP65, IP67, IP68 (1 m / 24 h), IP69K	
Design Standard:	IEC 61076-2-101	
Pollution Degree:	3 acc. to DIN EN 60664-1 (VDE 0110-1)	
Overvoltage Category:	II acc. to DIN EN 60664-1 (VDE 0110-1)	
Contact Base Material:	CuZn	
Contact Plating:	Cu/Au	
Contact Bearer Material:	TPU-GF	
Contact Bearer Color:	Yellow	
Flammability Class (Contact Bearer):	UL 94 HB	
Molded Body Material:	TPU	
Molded Body Color:	Yellow	
Flammability Class (Molded Body):	UL 94 HB	
Attachment Material:	CuZn	
Attachment Plating:	Nickel-plated	
Fastening Torque (Attachment):	M 12x1: (50-60) Ncm, hand-tight	
Note:	Do not connect or disconnect under load.	

Cable Data

Cable Number:	798
Conductor Size:	0.824 mm ²
Number of Wires:	4
Minimal Bending Radius (Fixed Inst):	>5xD
Minimal Bending Radius (Flexible Inst):	>10 x D
Conductor material:	Cu
Cable Jacket Material:	PUR
Cable Jacket Color:	yellow matt similarly RAL 1021
Cable Diameter D:	ø 5.85 ± 0.20 mm
Wire Insulation Material:	PVC class 43
Insulated Wire Diameter:	ø 1.80 ± 0.05 mm
Ambient Temperature (Fixed Installation):	- 45 °C - + 80 °C
Ambient Temperature (Flex Installation):	- 20 °C - + 80 °C
Flammability Class (Cable Jacket):	DIN EN 60332-1-2, VDE 0482-332-1-2, IEC 60332-1-2, UL-VW1, CSA FT1
Cable Characteristics:	Free of lacquer wetting disturbing substances; Good microbes and hydrolysis resistance; Good chemical and oil resistance; Exclusion of silicone; Coldness flexibilty

Technical Data Side 2

Product Sub Family, Side 2:	M12 Standard
Type of Contact / Gender, Side 2:	Female
Connector Design, Side 2:	Straight
Attachment Type, Side 2:	Coupling Nut
Number of Pins, Side 2:	4
Coding, Side 2:	A
Contact Resistance, Side 2:	≤ 10 mOhm
Insulation Resistance, Side 2:	> 10^9 Ohm
Mating Cycles, Side 2:	≤ 100
Ambient Temperature (Operation), Side 2*:	- 40 °C - + 90 °C
Protection Degree / IP Rating, Side 2**:	IP65, IP67, IP68 (1 m / 24 h), IP69K
Design Standard, Side 2:	IEC 61076-2-101
Pollution Degree, Side 2:	3 acc. to DIN EN 60664-1 (VDE 0110-1)
Overvoltage Category, Side 2:	II acc. to DIN EN 60664-1 (VDE 0110-1)
Contact Base Material, Side 2:	CuZn
Contact Plating, Side 2:	Cu/Au
Contact Bearer Material, Side 2:	TPU
Contact Bearer Color, Side 2:	Black
Flammability Class (Contact Bearer), Side 2:	UL 94 HB
Molded Body Material, Side 2:	TPU
Molded Body Color, Side 2:	Yellow
Flammability Class (Molded Body), Side 2:	UL 94 HB
Attachment Material, Side 2:	CuZn
Attachment Plating, Side 2:	Nickel-plated
O-Ring Material, Side 2:	FKM, green
Fastening Torque (Attachment), Side 2:	M 12x1: (50-60) Ncm, hand-tight

Approvals

UL-File:	E315587
UL:	UL 2238; cURus

Safety & Environmental Compliance

HS Compliant: yes

Resistances

Oil Resistance: Good chemical and oil resistance

Notes

Protection Degree / IP Rating Note:	** only if mounted and locked in combination with Hirschmann / Lumberg Automation connector.		
Note Derating:	Notice derating		

Variants

Item #	Item Description	Cable Length	Rated Current	Contact Bearer Color
26872	RST 4-RKT 4-602/0,6 M	0.6 m	4 A	Yellow
26873	RST 4-RKT 4-602/1 M	1 m	4 A	Yellow
26874	RST 4-RKT 4-602/2 M	2 m	4 A	Yellow
39879	RST 4-RKT 4-602/0,3 M	0.3 m	4 A	Yellow
39880	RST 4-RKT 4-602/4 M	4 m	4 A	Yellow
39881	RST 4-RKT 4-602/5 M	5 m	4 A	Yellow
44122	RST 4-RKT 4-602/1,5 M	1.5 m	4 A	Yellow
44123	RST 4-RKT 4-602/3 M	3 m	4 A	Yellow
44124	RST 4-RKT 4-602/10 M	10 m	4 A	Yellow
46557	RST 4-RKT 4-602/6 M	6 m	4 A	Yellow
57776	RST 4-RKT 4-602/15 M	15 m	4 A	Yellow
66323	RST 4-RKT 4-602/7 M	7 m	4 A	Yellow
105515	RST 4-RKT 4-602/8 M	8 m	4 A	Yellow
109671	RST 4-RKT 4-602/20 M	20 m	4 A	Yellow

1	09672	RST 4-RKT 4-602/30 M	30 m	4 A	Yellow
1	09674	RST 4-RKT 4-602/50 M	50 m	4 A	Yellow
1	09673	RST 4-RKT 4-602/40 M	40 m	4 A	Yellow
7	937	RST 4-RKT 4-602/12 M	12 m	4 A	Yellow
1	8683	RST 4-RKT 4-602/7,5 M	7.5 m	4 A	Yellow

© 2022 Belden, Inc

All Rights Reserved.

Although Belden makes every reasonable effort to ensure their accuracy at the time of this publication, information and specifications described here in are subject to error or omission and to change without notice, and the listing of such information and specifications does not ensure product availability.

Belden provides the information and specifications herein on an "ASIS" basis, with no representations or warranties, whether express, statutory or implied. In no event will Belden be liable for any damages (including consequential, indirect, incidental, special, punitive, or exemplary damages) whatsoever, even if Belden has been advised of the possibility of such damages, whether in an action under contract, negligence or any other theory, arising out of or in connection with the use, or inability to use, the information or specifications described herein.

All sales of Belden products are subject to Belden's standard terms and conditions of sale.

Belden believes this product to be in compliance with all applicable environmental programs as listed in the data sheet. The information provided is correct to the best of Belden's knowledge, information and belief at the date of its publication. This information is designed only as a general guide for the safe handling, storage, and any other operation of the product itself or the one that it becomes a part of. The Product Disclosure is not to be considered a warranty or quality specification. Regulatory information is for guidance purposes only. Product users are responsible for determining the applicability of legislation and regulations based on their individual usage of the product.