



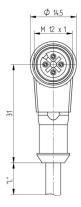
Product: RST 4-RKWT 4-773 ☑

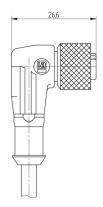
Sensor / Actuator Connectors: Cordset, double ended, M12 Standard, Straight Male, 4-pole to a, M12 Standard, Angled Female, 4-pole; with Yellow TPE-C 22 AWG cable

Product Description

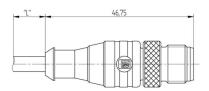
Sensor / Actuator Connectors: Cordset, double ended, M12 Standard, Straight Male, 4-pole to a, M12 Standard, Angled Female, 4-pole, 250 V | 4 A; with Yellow TPE-C 22 AWG cable

Technical Drawing









Face View M12 Male

Face View M12 Female





Color Code
1 = BN
2 = WH
3 = BU
4 = BK

Color Code 1 = BN 2 = WH 3 = BU 4 = BK

Technical Specifications

Product Family:	Sensor / Actuator Connectors
Brand:	Lumberg Automation
Connector Type:	Cordset, double ended
Shielding:	Unshielded
Rated Voltage:	250 V
Rated Impulse Voltage:	2.5 kV
Operating Voltage:	230 V AC/DC
Rated Current*:	4 A

Technical Data Side 1

Product Sub Family:	M12 Standard	
Type of Contact / Gender:	Male	
Connector Design:	Straight	
Attachment Type:	Coupling Screw	
Number of Pins:	4	
Coding:	A	
Contact Resistance:	≤ 10 mOhm	
Insulation Resistance:	> 10^9 Ohm	
Mating Cycles:	≤ 100	
Ambient Temperature (Operation)*:	- 40 °C - + 90 °C	
Protection Degree / IP Rating**:	IP65, IP67	
Design Standard:	IEC 61076-2-101	
Pollution Degree:	3 acc. to DIN EN 60664-1 (VDE 0110-1)	
Overvoltage Category:	II acc. to DIN EN 60664-1 (VDE 0110-1)	
Contact Base Material:	CuSn	
Contact Plating:	Cu/Au	
Contact Bearer Material:	TPU	
Contact Bearer Color:	Black or Orange	
Flammability Class (Contact Bearer):	UL 94 HB	
Molded Body Material:	TPU	
Molded Body Color:	Grey Transluscent	
Flammability Class (Molded Body):	UL 94 HB	
Attachment Material:	CuZn, Nickel-plated, External thread	
Fastening Torque (Attachment):	M 12x1: (50-60) Ncm, hand-tight	

Cable Data

Cable Number:	773
Conductor Size:	22 AWG
Number of Wires:	4
Minimal Bending Radius (Fixed Inst):	>8 x D
Minimal Bending Radius (Flexible Inst):	>10 x D
Cycles (Bending):	>5 M
Conductor material:	Cu [Bare Copper]
Cable Jacket Material:	TPE-C
Cable Jacket Color:	Yellow
Cable Diameter D:	Ø 4.98 mm
Wire Insulation Material:	PVC-SR
Insulated Wire Diameter:	Ø 1.19 mm
Ambient Temperature (Fixed Installation):	- 40 to 105°C
Ambient Temperature (Flex Installation):	- 15 to 90°C
Ambient Temperature (Drag Chain Inst):	- 15 to 90°C
UL Cable Type:	(UL) PLTC 105C SUN RES OR (CSA) C(UR) AWM I/II A/B 105C, 300V

Flammability Class (Cable Jacket):	FT1
	Mechanical Properties: Excellent flexibility for C-track /drag chain, High Impact Strength, Tear & Abrasion Resistance Properties: Chemicals such as Acids, Degreaser Solvents, Alcohol and Alkalis, Petroleum Liquids such as Oil, Gas, and Grease, Weld Spark, Sunlight, and Ozone

Technical Data Side 2

Product Sub Family, Side 2:	M12 Standard	
Type of Contact / Gender, Side 2:	Female	
Connector Design, Side 2:	Angled	
Attachment Type, Side 2:	Coupling Thread	
Number of Pins, Side 2:	4	
Coding, Side 2:	A	
Contact Resistance, Side 2:	≤ 10 mOhm	
Insulation Resistance, Side 2:	> 10^9 Ohm	
Mating Cycles, Side 2:	≤ 100	
Ambient Temperature (Operation), Side 2*:	-40 °C -+90 °C	
Protection Degree / IP Rating, Side 2**:	IP65, IP67	
Design Standard, Side 2:	IEC 61076-2-101	
Pollution Degree, Side 2:	3 acc. to DIN EN 60664-1 (VDE 0110-1)	
Overvoltage Category, Side 2:	II acc. to DIN EN 60664-1 (VDE 0110-1)	
Contact Base Material, Side 2:	CuSn	
Contact Plating, Side 2:	Cu/Au	
Contact Bearer Material, Side 2:	TPU	
Contact Bearer Color, Side 2:	Black or Orange	
Flammability Class (Contact Bearer), Side 2:	UL 94 HB	
Molded Body Material, Side 2:	TPU	
Molded Body Color, Side 2:	Grey Transluscent	
Flammability Class (Molded Body), Side 2:	UL 94 HB	
Attachment Material, Side 2:	CuZn, Nickel-plated, Internal thread	
O-Ring Material, Side 2:	FKM, green or black	
Fastening Torque (Attachment), Side 2:	M 12x1: (50-60) Ncm, hand-tight	
Note, Side 2:	Do not connect or disconnect under load.	

Approvals

UL-File:	E315587
UL:	Yes
VDE:	Yes

Safety & Environmental Compliance

Yes		
100		

Notes

Protection Degree / IP Rating Note:	Protection Degree and IP Rating per test standard IEC 60529 using a Lumberg Automation mating product
Note Derating:	Notice derating

Variants

Item #	Item Description	Cable Length
600007275	RST 4-RKWT 4-773/1M	1 m
600007276	RST 4-RKWT 4-773/2M	2 m
600007277	RST 4-RKWT 4-773/3M	3 m
600007278	RST 4-RKWT 4-773/4M	4 m
600007279	RST 4-RKWT 4-773/5M	5 m

© 2024 Belden, Inc

All Rights Reserved.

Although Belden makes every reasonable effort to ensure their accuracy at the time of this publication, information and specifications described here in are subject to error or omission and to change without notice, and the listing of such information and specifications does not ensure product availability.

Belden provides the information and specifications herein on an "ASIS" basis, with no representations or warranties, whether express, statutory or implied. In no event will Belden be liable for any damages (including consequential, indirect, incidental, special, punitive, or exemplary damages) whatsoever, even if Belden has been advised of the possibility of such damages, whether in an action under contract, negligence or any other theory, arising out of or in connection with the use, or inability to use, the information or specifications described herein.

All sales of Belden products are subject to Belden's standard terms and conditions of sale.

Belden believes this product to be in compliance with all applicable environmental programs as listed in the data sheet. The information provided is correct to the best of Belden's knowledge, information and belief at the date of its publication. This information is designed only as a general guide for the safe handling, storage, and any other operation of the product itself or the one that it becomes a part of. The Product Disclosure is not to be considered a warranty or quality specification. Regulatory information is for guidance purposes only. Product users are responsible for determining the applicability of legislation and regulations based on their individual usage of the product.